

57725

TOWNS

LUX LIVING WITHIN REACH



ABOUT US

Lux Homes Design & Build is a premier award wining custom home-builder dedicated to creating luxurious living spaces that reflect the unique tastes and lifestyles of our clients. With a commitment to exceptional craftsmanship and innovative design, we transform visions into stunning realities.


With over 15 years of experience serving London, ON and surrounding areas, Lux Homes Design & Build has become a trusted name in the industry. Known for our attention to detail, personalized service, and a seamless process that ensures every project exceeds expectations. Our commitment to excellence has earned us prestigious awards, both locally from the London Home Builder's Association and nationally from the Canadian Home Builder's Association.

Our mission is to deliver homes that not only stand out in their beauty and functionality but also enhance the lives of those who live in them. At Lux Homes Design & Build, we believe in building more than just homes; we build legacies.





RENDERINGS







Rendering is artist's concept of the completed building and is subject to change. Illustration may show optional features which may not be included in the base price. Landscape areas and plantings are concepts only and may vary from finished landscape.

Rendering is artist's concept of the completed building and is subject to change. Illustration may show optional features which may not be included in the base price. Landscape areas and plantings are concepts only and may vary from finished landscape.

RENDERINGS





















4 M E N 1 7 1 E S

GROCI

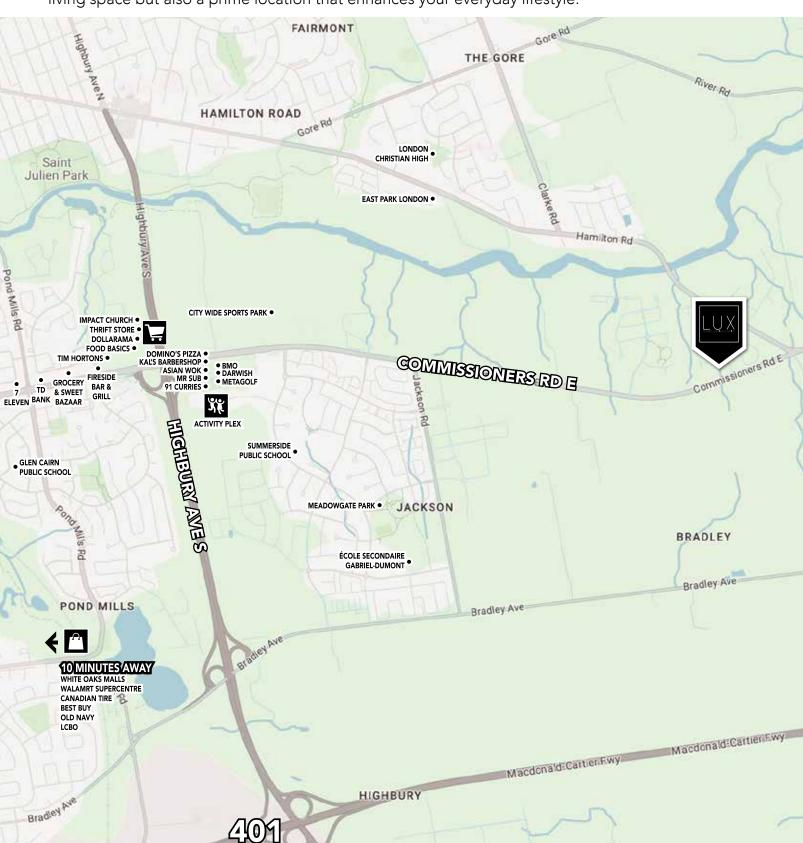


LOCAL SCHOOLS





Ideally situated in vibrant South East London, experience the perfect blend of convenience and charm. Nestled in a beautiful community, these units offer easy access to the 401 with proximity to all major amenities, including shopping, dining, entertainment and schools. For nature lovers, scenic walking trails are nearby, providing the perfect escape into nature. Stratus offers not only a stylish living space but also a prime location that enhances your everyday lifestyle.

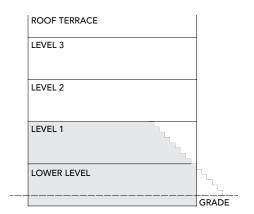




1468 SQ FT

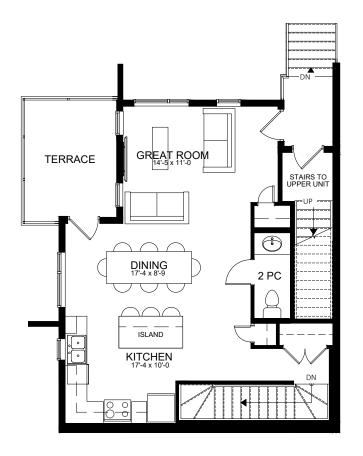
ROOF TERRACE	
LEVEL 3	
LEVEL 2	
LEVEL 1	
 LOWER LEVEL	

1_0\VER. INTER.IOR. 1202 SQ FT

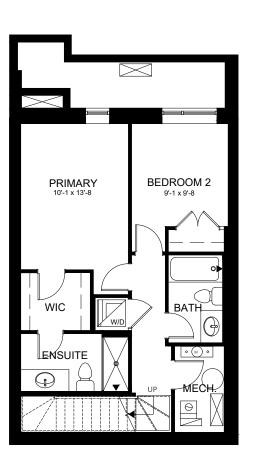




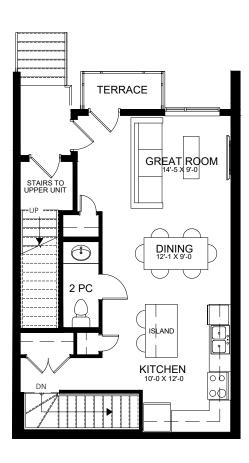
LOWER LEVEL 778 SQ FT



MAIN LEVEL 690 SQ FT



LOWER LEVEL 647 SQ FT

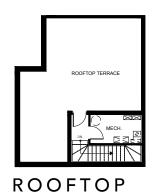


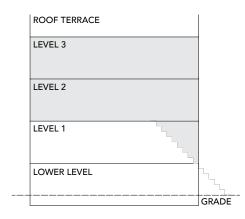
MAIN LEVEL 555 SQ FT

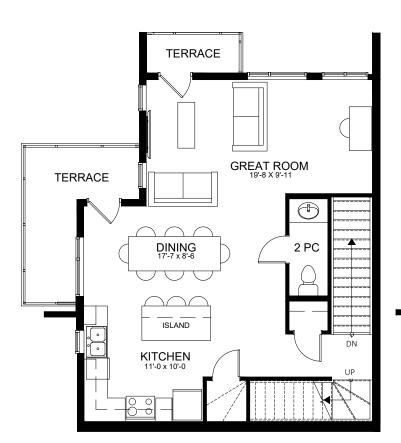


UPPER END

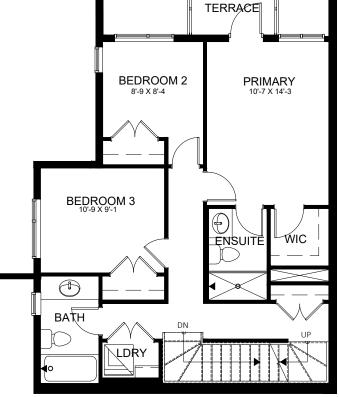
1578 SQ FT








SECOND LEVEL
789 SQ FT



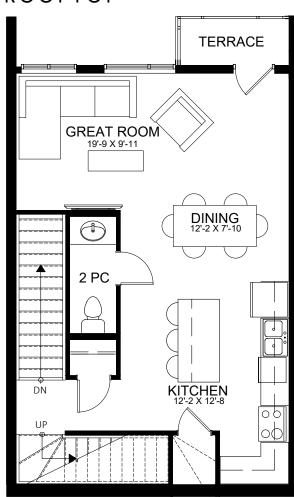
THIRD LEVEL
789 SQ FT

UPPER INTERIOR

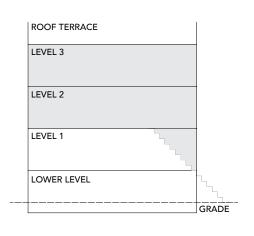
1312 SQ FT

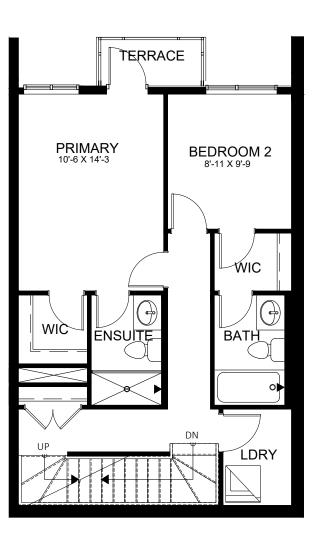


ROOFTOP



SECOND LEVEL 656 SQ FT

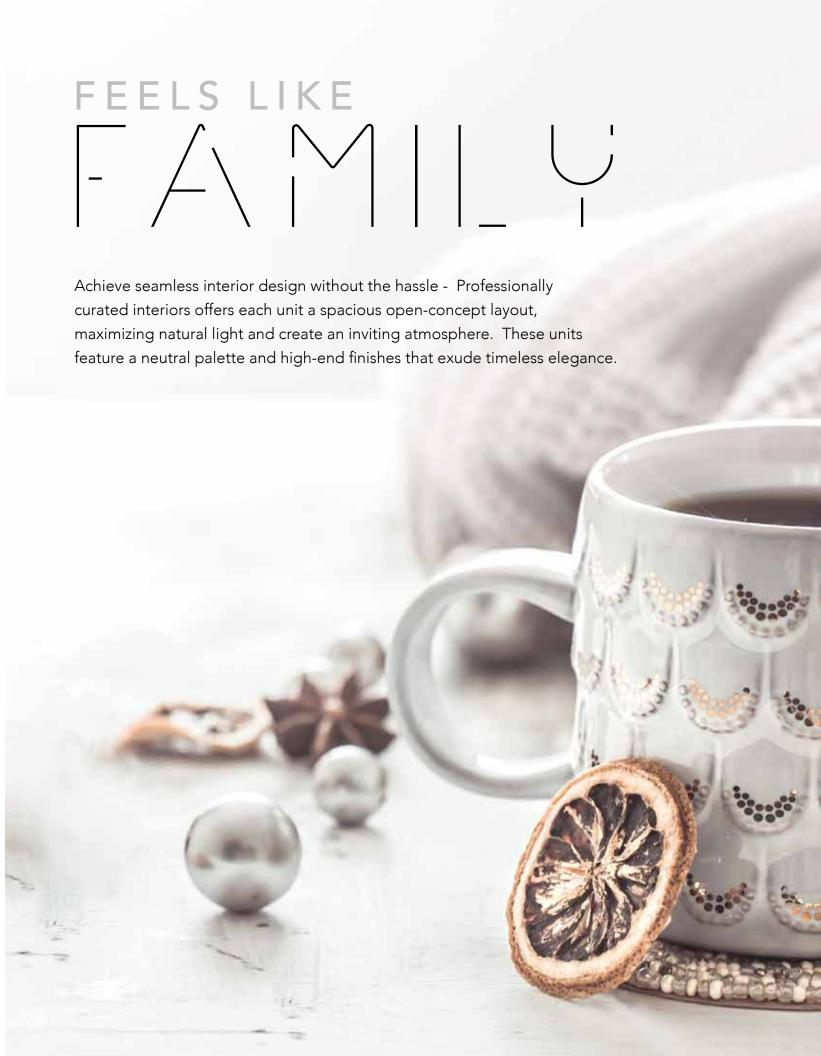




THIRD LEVEL 656 SQ FT









STANDARD FEATURES

EXTERIOR FEATURES

- > Mix of brick and PVC siding on the exterior
- > High quality black exterior windows
- > 8 ' Exterior Front Entry door
- > Balconies
- > Composite decking on rooftop terraces (upper units only)
- > Each unit has 1 designated parking space
- > Large community green space
- > Condo parking equipped for future vehicle charging stations

INTERIOR FEATURES

- > 8' interior doors included on main living level
- › Basic alarm System
- \rightarrow 2 ½ " casing and matching 3 ½" baseboard
- > Pre-selected pot lights and designer selected light fixtures throughout
- > Range hood supplied and installed
- > Hardwood throughout main floor living level
- > Stained railing to match engineered hardwood with black iron spindles
- > Carpet throughout all bedrooms and bedroom level hallways
- > Custom cabinetry and quartz throughout
- > Kitchen island with seating
- > Designer selected black plumbing fixtures
- > Primary ensuite includes walk-in shower with custom class enclosure
- > All black hardware
- > Tiled bathrooms
- > Interior painted with premium Benjamin Moore Regal Ulti-Matte paint
- > 9' ceiling on main floor living level and 8' on bedroom floor level
- > Tankless hot water rental

APPLIANCE PACKAGE

WWW.STRATUSTOWNS.CA

\$8500 + HST INCLUDES INSTALLATION



KITCHENAID DISHWASHER

24 inch Exterior Width, 39 dB Decibel Level, Fully Integrated, Stainless Steel (Interior), 5 Wash Cycles, 13 Capacity (Place Settings), Stainless Steel colour SatinGlide Racks



KITCHENAID ELECTRIC RANGE

30 inch Exterior Width, Self Clean, Convection, 5 Burners, 6.4 cu. ft. Capacity, Storage Drawer, 1 Ovens, Stainless Steel colour True European Convection, Steam Rack



KITCHENAID REFRIGERATOR

36 inch Width, Counter Depth, 21.9 cu. ft. Capacity, Stainless Steel colour ExtendFresh Temperature Management System, Preserva Food Care System



WHIRLPOOL FRONT LOAD WASHER, & ELECTRIC DRYER

Washer: 27 inch Width, ENERGY STAR Certified, 5.0 cu. ft. Capacity, 37 Wash Cycles, 4 Temperature Settings, Stackable, 1200 RPM Washer Spin Speed,
White colour

Dryer: 27 inch Width, 7.4 cu. ft. Capacity, 4 Temperature Settings, Stackable, Steel Drum, White colour



57 R. A. T. U. S.

LUX LIVING WITHIN REACH

WWW.STRATUSTOWNS.CA